

Rab 3 GAP p150 Polyclonal Antibody

Description

Product type Primary Antibody

Code BT-AP07541

Host Rabbit

Isotype IgG

Size 20ul, 50ul, 100ul

Immunogen The antiserum was produced against synthesized peptide derived from human RAB3GAP2. AA range:417-

466

Mol wt 155985

Species reactivity Human, Mouse, Rat, Monkey

Clonality Polyclonal

Recommended application WB, IHC-p, ELISA

Concentration 1 mg/ml

Full name Rab 3 GAP p150 Antibody

Synonyms RAB3GAP2; KIAA0839; Rab3 GTPase-activating protein non-catalytic subunit; RGAP-iso; Rab3 GTPase-

activating protein 150 kDa subunit; Rab3-GAP p150; Rab3-GAP150; Rab3-GAP regulatory subunit

This product is for research use only, not for use in human, therapeutic or diagnostic procedure.

Background


RAB3 GTPase activating non-catalytic protein subunit 2 encoded by RAB3GAP2 belongs to the RAB3 protein family, members of which are involved in regulated exocytosis of neurotransmitters and hormones. RAB3 GTPase activating non-catalytic protein subunit 2 forms the Rab3 GTPase-activating complex with RAB3GAP1, where it constitutes the regulatory subunit, whereas the latter functions as the catalytic subunit. RAB3GAP2 has the highest level of expression in the brain, consistent with it having a key role in neurodevelopment. Mutations in RAB3GAP2 are associated with Martsolf syndrome.

Recommended Dilution

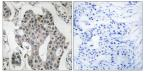
WB: 1: 500 - 1: 2000 IHC: 1: 100 - 1: 300 ELISA: 1: 40000

Not yet tested in other applications.


Images



Western Blot analysis of various cells using Rab 3 GAP p150 Polyclonal Antibody



Immunohistochemistry analysis of paraffin-embedded human breast carcinoma tissue, using RAB3GAP2 Antibody. The picture on the right is blocked with the synthesized peptide.



Western blot analysis of lysates from COS cells, using RAB3GAP2 Antibody. The lane on the right is blocked with the synthesized peptide.

Storage

-20°C for one year

501 Changsheng S Rd, Nanhu Dist, Jiaxing, Zhejiang, China

Tel: 86 21 31007137 | E-mail: save@bt-laboratory.com | www.bt-laboratory.com